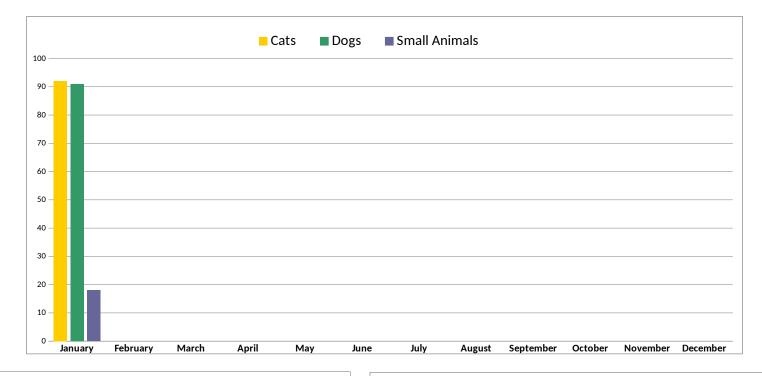
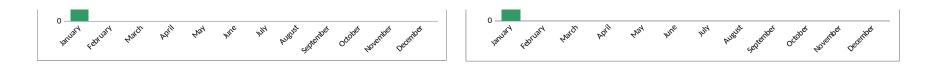
CMHS 2020 Intake Data

Source	Species	January	February	March	April	May	June	July	August	September	October	November	December	YTD
Stray	Cats	36												36
	Dogs	38												38
	Small Animals	1												1
Owner Surrender	Cats	46												46
	Dogs	34												34
	Small Animals	16												16
Adoption Returns	Cats	4												4
	Dogs	6												6
	Small Animals	1												1
Transfer In	Cats	6												6
	Dogs	13												13
	Small Animals	0												0
Total Intake	Cats	92	0	0	0	0	0	0	0	0	0	0	0	92
	Dogs	91	0	0	0	0	0	0	0	0	0	0	0	91
	Small Animals	18	0	0	0	0	0	0	0	0	0	0	0	18
Grand T	Totals	201	0	0	0	0	0	0	0	0	0	0	0	201

2020 Intake Trends



Cat Intakes by Source	Dog Intakes by Source
Transfer In Adoption Returns Owner Surrender Stray	Transfer In Adoption Returns Owner Surrender
	400
	350
	300
	250
	200
	150
	100
	50



CMHS 2020 Animals Sent to Rescue

Rescue	Species	January	February	March	April	May	June	July	August	September	October	November	December	YTD
Second Chance	Cats	0												0
	Dogs	0												0
	Small Animals	0												0
	Total	0	0	0	0	0	0	0	0	0	0	0	0	0
Breed Specific	Cats	0												0
	Dogs	3												3
	Small Animals	0												0
	Total	3	0	0	0	0	0	0	0	0	0	0	0	3
Other Rescues	Cats	0												0
	Dogs	1												1
	Small Animals	0												0
	Total	1	0	0	0	0	0	0	0	0	0	0	0	1
Total Sent to Rescue	Cats	0	0	0	0	0	0	0	0	0	0	0	0	0
	Dogs	4	0	0	0	0	0	0	0	0	0	0	0	4
	Small Animals	0	0	0	0	0	0	0	0	0	0	0	0	0
Grand	Totals	4	0	0	0	0	0	0	0	0	0	0	0	4

CMHS 2020 Live Release Data

Outcome	Species	January	February	March	April	May	June	July	August	September	October	November	December	YTD
Adoption	Cats	126												126
	Dogs	78												78
	Small Animals	15												15
Return to Owner	Cats	4												4
	Dogs	23												23
	Small Animals	0												0
Total Sent to Rescue	Cats	0												0
	Dogs	4												4
	Small Animals	0												0
Trap Neuter Release	Cats	4												4
Live Release Totals	Cats	134	0	0	0	0	0	0	0	0	0	0	0	134
	Dogs	105	0	0	0	0	0	0	0	0	0	0	0	105
	Small Animals	15	0	0	0	0	0	0	0	0	0	0	0	15
Grand	Total	254	0	0	0	0	0	0	0	0	0	0	0	254

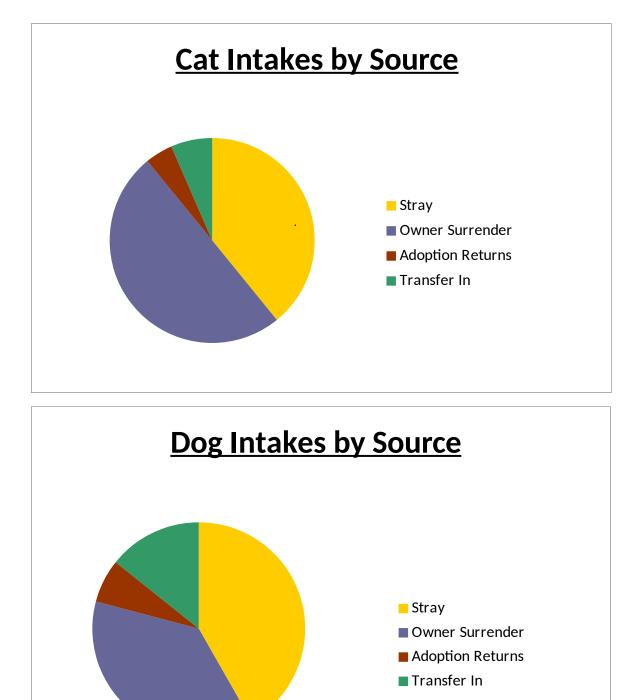
CMHS 2020 Euthanasia Data

Reason	Species	January	February	March	April	May	June	July	August	September	October	November	December	YTD
Owner Request	Cats	C												
	Dogs	1	L											
	Small Animals	C												
lealth	Cats	C												
	Dogs	3	3											
	Small Animals	C)											
Died	Cats	1	L											
	Dogs	C												
	Small Animals	C												
	Cats	C												
	Dogs	C												
	Small Animals	C												
pace	Cats	C												
	Dogs	C												
	Small Animals	C												
Aggression	Cats	C												
	Dogs	2	2											
	Small Animals	C												
eral	Cats	C												
	Dogs	C												
	Small Animals	C												
\ge	Cats	C												
	Dogs	C												
	Small Animals	C												
Euthanasia Totals	Cats	1	L O	0	0	0	0	0	0	0	0	0	0	
	Dogs	6	5 0	0	0	0	0	0	0	0	0	0	0	
	Small Animals	C	0 0	0	0	0	0	0	0	0	0	0	0	
	d Totals	7	0	0	0	0	0	0	0	0	0	0	0	

CMHS 2020 Intake Analysis

YTD

Source	Cats	Dogs	Small Animals	Grand Total
Stray	36	38	1	75
Owner Surrender	46	34	16	96
Adoption Returns	4	6	1	11
Transfer In	6	13	0	19
Grand Totals	92	91	18	201

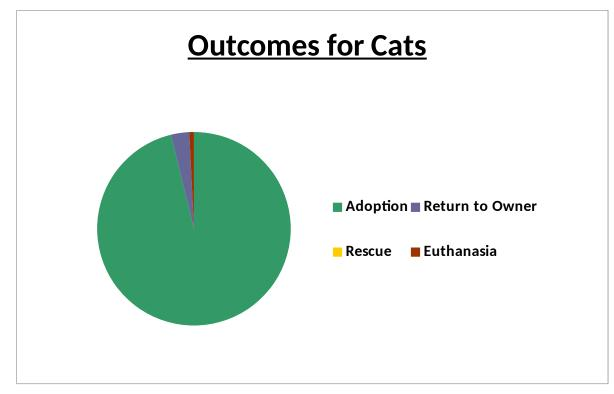


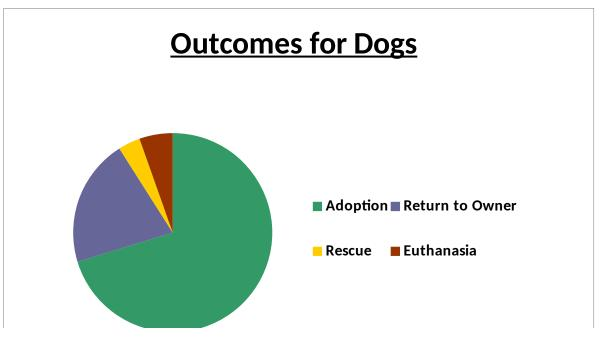


CMHS 2020 Outcome Analysis

YTD

Outcome	Cats	Dogs	Small Animals	Grand Total
Adoption	126	78	15	219
Return to Owner	4	23	0	27
Rescue	0	4	0	4
Euthanasia	1	6	0	7
Grand Totals	131	111	15	257





02/06/2020

